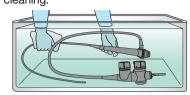
# **ENDOSCOPE CLEANING GUIDE**

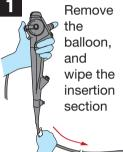
EVIS EXERA II ULTRASONIC BRONCHOFIBERVIDEOSCOPE OLYMPUS BF TYPE UC180F EVIS LUCERA ULTRASONIC BRONCHOFIBERVIDEOSCOPE OLYMPUS BF TYPE UC260FW

WARNING This workflow is a summary of the cleaning steps necessary to properly reprocess your BF-UC180F/260FW and does not include disinfecting/sterilizing steps. Follow the detailed steps instructed in the latest ENDOSCOPE MANUAL for BF-UC180F/260FW.

All steps of manual cleaning for endoscope are done in detergent solution or water completely, except for flushing with air and drying the external surfaces at the end of cleaning.





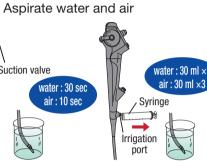










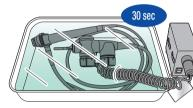


#### Leakage Testing

4 Detach the suction and biopsy valve, and attach the waterresistant caps



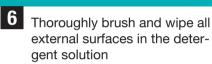
Confirm that air bubbles do not emerge from endoscope

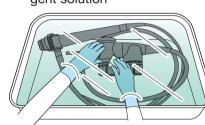


#### **Manual Cleaning**









Brush from the suction cylinder to the distal end



Brush from the instrument channel port to the distal end

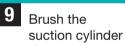




**BW-411B** 

BW-15B

#### **Manual Cleaning**



**Channel opening** cleaning brush

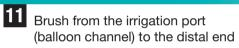
> **BW-411B** MH-507

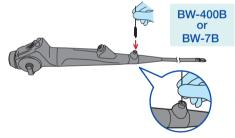




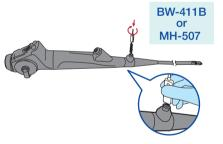
BW-411B



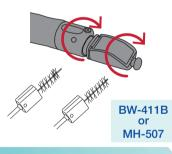




Brush the irrigation port (balloon channel)

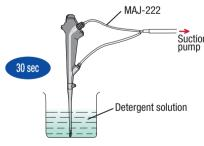


13 Brush the balloon grooves

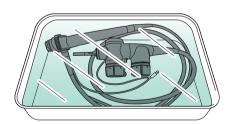


#### **Manual Cleaning**

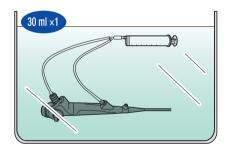
Aspirate the detergent solution (with attaching MAJ-222)



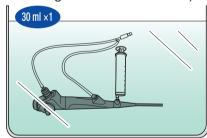
15 Completely immerse the endoscope and the suction cleaning adapter (MAJ-222) in the detergent solution



16 Aspirate the detergent solution



17 Aspirate the detergent solution (through the balloon channel)



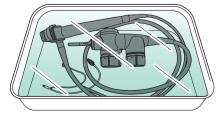
### **Manual Cleaning**

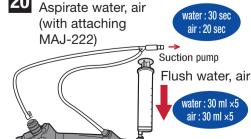
Wipe all external surfaces and leave in the detergent solution



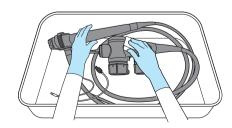
#### Rinsing

Completely immerse and gently rinse the endoscope and MAJ-222 in the water





Dry the external surfaces by wiping with clean cloths



#### Manufactured by

OLYMPUS MEDICAL SYSTEMS CORP.

#### Distributed by

EC REP OLYMPUS EUROPA SE & CO. KG

(Premises/Goods delivery) Wendenstrasse 14-18 (Letters) Postfach 10 49 08, 20034 Hamburg, Ge Fax: (040)23773-4656 Telephone: (040)23773-0

**KEYMED (MEDICAL & INDUSTRIAL EQUIPMENT) LTD.** 

**OLYMPUS MOSCOW LIMITED LIABILITY COMPANY** 

#### **OLYMPUS AMERICA INC.**

Center Valley, PA 18034-0610, U.S.A

## OLYMPUS LATIN AMERICA, INC. 5301 Blue Lagoon Drive, Suite 290 Miami, FL 33126 Fax: (305)261-4421 Telephone: (305)266-2332

OLYMPUS (BEIJING) SALES & SERVICE CO., LTD. OLYMPUS KOREA CO., LTD. A8F, Ping An International Financial Center, No. 1-3, X Chaoyang District, Beijing, 100027 P.R.C. Fax: (86)10-5976-1299 Telephone: (86)10-5819-9000

#### **OLYMPUS AUSTRALIA PTY LTD**

#### **OLYMPUS SINGAPORE PTE LTD**

#### 438B Alexandra Road #03-07/12, Alexa Fax: 6834-2438 Telephone: 6834-0010

06655, Korea Fax: (02)6255-3210 Telephone: 1544-3202